AC-DC Power Supplies



40 Watts

- Energy Efficiency Level VI
- European CoC Tier 2
- <0.075 W Standby Power</p>
- Single Outputs 5 to 48 V
- 0 °C to 60 °C Operation
- Universal Input
- 3 Year Warranty



Dimensions:

AEK40:

4.21 x 1.85 x 1.19" (107.0 x 47.0 x 30.1 mm)

Models & Ratings

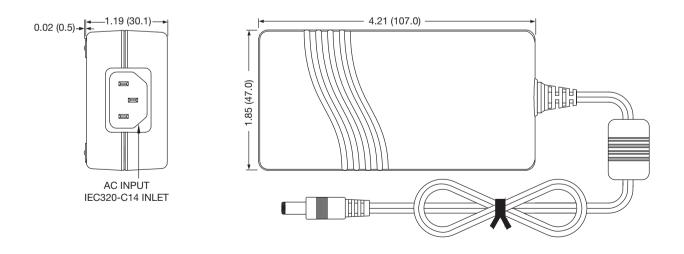
Output Power	Output Voltage	Output Current	Total Regulation	Ripple & Noise ⁽³⁾	Efficiency ⁽¹⁾	Model Number
25 W	5.0 V	5.00 A		50 mV	85.9%	AEK40US05
	12.0 V	3.33 A		100 mV	88.5%	AEK40US12
40 W	15.0 V	2.67 A	±5%	100 mV	88.5%	AEK40US15
	18.0 V	2.22 A		100 mV	88.0%	AEK40US18
50 W	24.0 V	2.08 A		100 mV	88.0%	AEK40US24 ⁽²⁾
	48.0 V	1.04 A		100 mV	88.0%	AEK40US48 ⁽²⁾

Notes

- 1. Typical average of efficiencies measured at 25%, 50%, 75% and 100% load and 230 VAC input.
- 2. No load input power is <0.15 W.

3. Pk Pk value measured with 20 MHz bandwidth and 0.47 μF ceramic capacitor.

Mechanical Details



Notes

- 1. All dimensions shown in inches (mm).
- 2. Weight: 0.38 lbs (190 g) approx.
- 3. Tolerance is $\pm 0.02~(\pm 0.5)$ maximum, except output cable length which is $\pm 2"~(\pm 50$ mm)
- 4. Output connector is 5.5 mm dia. outer barrel, inner dia. is 2.5 mm with a center + and outer shell polarity.
- 5. Cable length: 5 & 12 V: 48" (1220 mm) 16 AWG
 - Others: 48" (1220 mm) 18 AWG

AC-DC Power Supplies

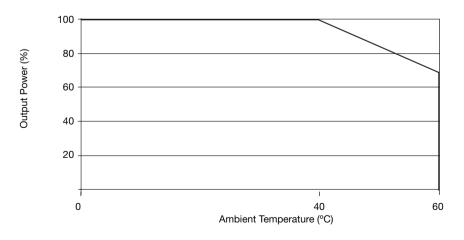


Input Characteristic Notes & Conditions Minimum Typical Maximum Units Input Voltage 90 264 VAC 47 63 Hz Input Frequency 0.9/0.52 Measured at 100 VAC/240 VAC Input Current А Inrush Current 110 А 230 VAC, cold start at 25 °C 240 VAC, 60 Hz Leakage Current 0.75 mΑ No Load Input Power 75 mW 150 mW for 24 V and 48 V models Input Protection T2.0A/250 VAC internal fuse in line

Output					
Characteristic	Min.	Тур.	Max.	Units	Notes & Conditions
Output Voltage	5		48	VDC	See Models and Ratings table
Initial Set Accuracy			±2	%	At 60% load
Minimum Load					No minimum load required
Start Up Delay			2	S	
Hold Up Time	12			ms	Full load and 115 VAC
Line Regulation			±1	%	From minimum to maximum input voltage at full load
Load Regulation			±4	%	Load regulation measured from 10% to 100% load
Transient Response			5	%	Maximum deviation, recovering to less than 1% within 500 μs for 25% step load
Ripple and Noise				mV pk-pk	See Models and Ratings table
Overshoot		5		%	At turn on / turn off
Overload Protection	110		150	%	
Short Circuit Protection	Trip and restart (hiccup), auto resetting				
Temperature Coefficient		0.04		%/°C	

Environmental						
Characteristic	Minimum	Typical	Maximum	Units	Notes & Conditions	
Operating Temperature	0		+60	°C	Derate from 100% load at 40 °C to 67% load at 60 °C	
Cooling	Natural convecti	Natural convection				
Operating Humidity	0	0 95 %RH Non-condensing				
Storage Temperature	-40		+85	°C		
Operating Altitude		5000 m				
Shock	IEC68-2-27, 30 g	IEC68-2-27, 30 g, 11 ms half sine, 3 times in each of 6 axes				
Vibration	IEC68-2-6, 10-500 Hz, 5 g 10 mins/sweep, 60 mins for each of 3 axes					

Derating Curve



AC-DC Power Supplies

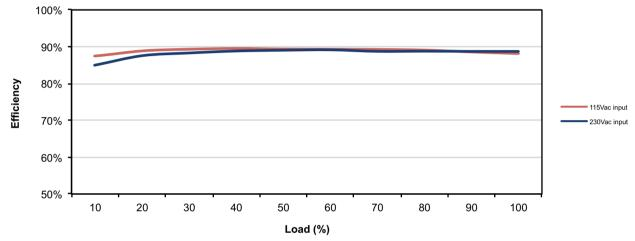


General

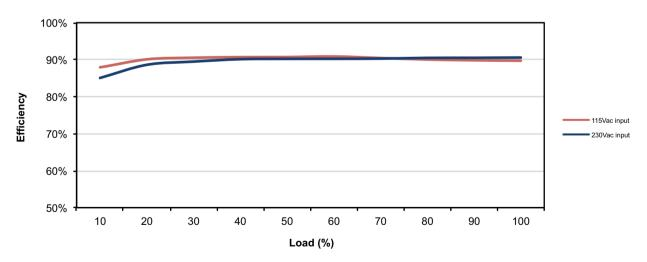
Characteristic	Minimum	Typical	Maximum	Units	Notes & Conditions
Efficiency		88		%	See Models and Ratings table and curves.
Isolation: Input to Ground	1500			VAC	
Isolation: Input to Output	3000			VAC	
Isolation: Output to Ground	500			VDC	
Switching Frequency		65		kHz	
Power Density		4.3		W/in ³	
Mean Time Between Failure	100			kHrs	MIL-HDBK-217F at 25 °C GB
Weight		0.38 (190)		lb (g)	

Efficiency Curves

AEK40US12



AEK40US24



EMC: Emissions

Phenomenon	Standard	Test Level	Notes & Conditions
Emissions	EN55022	Level B	Conducted & Radiated
Harmonic Current	EN61000-3-2	Class A	
Voltage Flicker	EN61000-3-3		



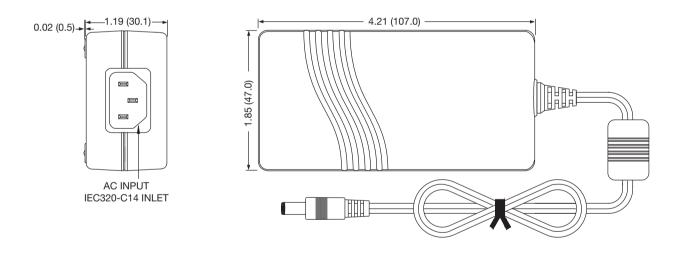
EMC: Immunity

Phenomenon	Standard	Test Level	Criteria	Notes & Conditions
ESD	EN61000-4-2	±8 kV Air, ±6 kV contact	A	
Radiated	EN61000-4-3	3 V/m	A	
EFT/Burst	EN61000-4-4	2	A	
Surge	EN61000-4-5	Installation Class 3	A	
Conducted	EN61000-4-6	3 V	A	
Magnetic Fields	EN61000-4-8	3 A/m	A	
		Dip: 30% 10 ms	A	
Dips and Interruptions	EN61000-4-11	Dip: 60% 100 ms	A/B	High Line/Low Line
		Int: 100% 5000 ms	В	

Safety Approvals

Safety Agency	Safety Standard	Notes & Conditions
UL	UL60950-1	
TUV	EN60950-1	
СВ	IEC60950-1	

Mechanical Details



Notes

- 1. All dimensions shown in inches (mm).
- 2. Weight: 0.38 lbs (190 g) approx.
- Tolerance is ±0.02 (±0.5) maximum, except output cable length which is ±2" (±50 mm)
- 4. Output connector is 5.5 mm dia. outer barrel, inner dia. is 2.5 mm with a center + and outer shell polarity.
- 5. Cable length: 5 & 12 V: 48" (1220 mm) 16 AWG Others: 48" (1220 mm) 18 AWG