

# Eclipta - ECL Series Edge Card Connectors

Medical Connectors Featuring Edge Card Contact Technology



## Eclipta - ECL Series

## Edge Card Connectors



State of the art medical devices designed for diagnostic and therapeutic systems, such as mapping and ablation catheters, require repeated mating between reusable and disposable electronic components. As a result, system reliability and durability is critical.

Smiths Interconnect's Eclipta Connector Series addresses the industry's need for a reliable interconnect system with minimal cost. Eclipta connectors incorporate an innovative double-ended, edge card contact system featuring a PCB as the contact on the disposable connector side. This reduces both the cost and potential damage of male pins traditionally found in such a system.

The Eclipta module, located in the reusable connector body, has 34 contacts which are designed for high mating cycle life, providing reliable connection over the life of the reusable device. Terminating to these modules is a simple matter of plugging another PC board, to which the fine wires in the cable can be mass terminated, into the back of the module. This also makes field servicing of the reusable cable an easy process of unplugging the existing plug and replacing it with a new one.

Modules are also available with 14, 58, and 82 contacts. For custom connector flexibility, multiple modules can be combined in a single connector, either in line or in parallel, to meet specific customer needs.

By combining superior high reliability technology into a disposable, low cost solution, the Eclipta connector joins Smiths Interconnect's portfolio of world-class interconnect solutions for the medical market.

Note:  $^1$ Sterrad® is a registered trademark of Advanced Sterilization Products (ASP), division of Ethicon US, LLC, a Johnson & Johnson Company.

# Specifically designed to meet medical industry requirements

## Features & Benefits

#### Eclipta edge card technology

- Double-ended edge card contact design
- Mates to PCB on the disposable connector side
- Patented technology: US Patent #8727795 B2

#### PCB connection

- Fine pitch edge card contacts allow for smaller footprint in medical equipment
- Reusable connector is fingerproof (meets the requirements of IEC 60601-1) for patient and medical personnel safety
- Eliminates bent pin damage
- Mass termination

#### High mating cycle life

- Up to 2,500 mating cycles
- Increases Mean Time Between Failure (MTBF) of reusable side

#### Plug and play design

- Minimizes assembly time and inventory costs
- Rugged plug mates either to (PCB inside) the disposable device or directly to the system

#### Sterilizable connector

 Meets typical medical sterilization requirements (Autoclave, EtO and Sterrad®¹ protocols)

#### Quick, intuitive mating

- Unique connector shape and available keying ensures correct mating in fast-paced medical settings
- Simple push-button active latch prevents inadvertent unmating and provides audible feedback

#### Embedded electronics

Allows for greater design flexibility

# **Technical Characteristics**

#### Mechanical

Number of Contacts	34		
Contact Pitch	0.60 mm staggered contact spacing		
Mating/Unmating Force (34 contacts)	Mating force = 8.5 lbs max, unmating force = 7.0 lbs max		
Mating Cycle Life (reusable side)	Up to 2,500		
Storage/Processing Temperature Range (unmated)	-40°C to +135°C (100°C max for disposable receptacle)		
Operating Temperature Range	-10°C to +65°C*		
Sterilization (reusable side)	Steam autoclave, EtO, Sterrad®¹ (20 cycles each)		
Fingerproof (reusable side)	Meets the requirements of IEC 60601-1 (tested per ANSI/IEC 60529-2004)		
IP Rating	IP 30 Meets the requirements of IEC 60601-1 (tested per ANSI/IEC 60529-2004)		
RoHS	Compliant		

#### **Electrical**

 Current Rating (at room temperature ~25°C)
 0.5 A per contact (2.0 A for a single contact)

 Contact Resistance
 < 40 mΩ per contact (average values, measured after testing - see test report for details)</td>

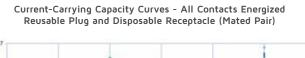
 Insulation Resistance
 > 500 MΩ @ 500 VDC

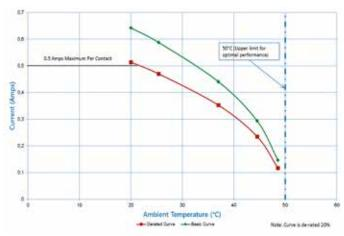
 DWV (Dielectric Withstanding Voltage)
 550 VDC

#### Material & Finishes

Contacts	BeCu, selective gold over nickel plating	
Insulator	LCP (Liquid Crystal Polymer)	
Connector Body	Plugs and reusable receptacle: Polyphenylsulfone (PPSU) Disposable receptacles: Polycarbonate (PC)	

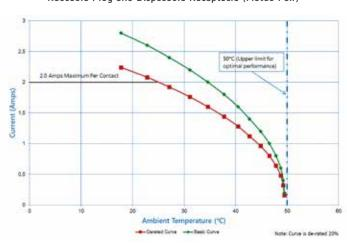
#### **Derating Curves**





#### Current-Carrying Capacity Curves - Single Contact Energized Reusable Plug and Disposable Receptacle (Mated Pair)

\*For optimal performance, the suggested operating temperature range is -10°C to +50°C





# How To Order



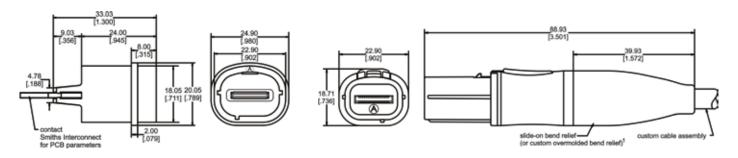
ECL	3 4				
1	2	3	4	5	
1 Series	ECL Eclipta [Fixed]				
2 Contact Positions	3 4 34 [Fixed]				
<b>3</b> Types	ED	Disposable Receptacle	ER	Reusable Receptacle w/Edge Card Contact Module	
	PD	Disposable Plug	PR	Reusable Plug w/Edge Card Contact Module	
	ND	Disposable Plug without strain boot (overmoldable connector		Reusable Plug without strain relief boot (overmoldable connector) w/Edge Card Contact Module	
4 Keying	A	Standard	BCDEF	Additional Keying Options	
<b>5</b> Suffix	Omit for standard PCB included in the connector kit  PCB not included in the connector kit  TBD for custom PCB (please contact Smiths Interconnect for details)				

# Eclipta - ECL Series

**Edge Card Connectors** 

## Disposable receptacle/reusable plug

Disposable receptacle with PCB contact mating to reusable plug

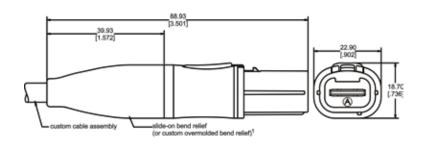


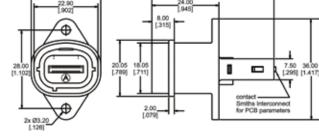
DISPOSABLE ECLIPTA RECEPTACLE

REUSABLE ECLIPTA PLUG

## Disposable plug/reusable receptacle

Disposable plug with PCB contact mating to reusable receptacle

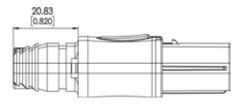




DISPOSABLE ECLIPTA PLUG

REUSABLE ECLIPTA RECEPTACLE

## Plugs without strain relief boots






# Eclipta - ECL Series

Edge Card Connectors

## Eclipta module sizes

Eclipta contact modules, located in the reusable connector, are available in four standard sizes (14, 34, 58 and 82 contacts) providing flexibility for custom connector designs. Please contact Smiths Interconnect for more information.



### Disclaimer 2018

All of the information included in this catalogue is believed to be accurate at the time of printing. It is recommended, however, that users should independently evaluate the suitability of each product for their intended application and be sure that each product is properly installed, used and maintained to achieve desired results.

Smiths Interconnect makes no warranties as to the accuracy or completeness of the information, and disclaims any liability regarding its use.

Smiths Interconnect reserves the right to modify design and specifications, in order to improve quality, keep pace with technological development or meet specific production requirements.

No reproduction or use without express permission of editorial and pictorial content, in any manner.

## UK Headquarters US Headquarters

#### London, UK +44 20 7004 1600 info.uk@smithsinterconnect.com

Stuart, FL +1 772 286 9300 info.us@smithsinterconnect.com

### **Americas**

- Costa Mesa, CA +1 714 371 1100 info.us@smithsinterconnect.com
- Milpitas, CA +1 408 957 9607 x 1125 info.us@smithsinterconnect.com
- Stuart, FL +1 772 286 9300 info.us@smithsinterconnect.com
- Hudson, MA +1 978 568 0451 info.us@smithsinterconnect.com
- Northampton, MA +1 413 582 9620 info.northampton@smithsinterconnectinc.com
- Tampa, FL + 1 813 901 7200 info.tampa@smithsinterconnectinc.com
- Kansas City, KS +1 913 342 5544 info.us@smithsinterconnect.com
- Salisbury, MD +1 800 780 2169 info.us@smithsinterconnect.com
- Thousand Oaks, CA +1 805 267 0100 info.thousandoaks@smithsinterconnectinc.com

## Europe

- Deggendorf, Germany +49 991 250 120 info.de@smithsinterconnect.com
- Genova, Italy +39 0 10 60361 info.it@smithsinterconnect.com
- Dundee, UK +44 1382 427 200 info.dundee@smithsinterconnect.com
- Rouen, France +33 2 32 96 91 76 info.fr@smithsinterconnect.com
- Elstree, UK +44 20 8236 2400 info.uk@smithsinterconnect.com

## Asia

- Shanghai, China +86 21 3318 4650 info.asia@smithsinterconnect.com
- Suzhou, China +86 512 6273 1188 info.asia@smithsinterconnect.com
- Singapore +65 6846 1655 info.asia@smithsinterconnect.com