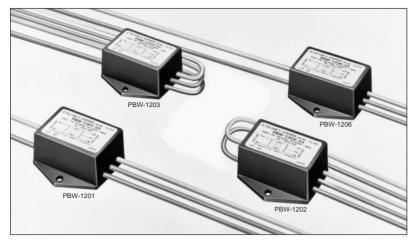
PBW-SERIES





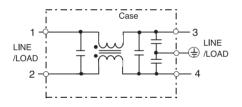
Features

- (1) For equipment designed to conform EMI regulations such as VCCI, CISPR, FCC, VDE, etč.
- (2) Attenuates conductive emission from power supply
- (3) Leakage current: 1mA max. (250V, 60Hz) (4) Compact and light weight
- UL1283, @ CSA Std. C22. 2 No. 8
- A VDE0565 Teil. 3
- VDE0565 will transfer to EN133200 on and after July 23, 2003.

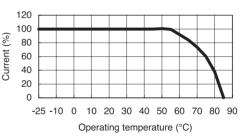
Specifications

Item		Model	PBW-1201-33	PBW-1202-33	PBW-1203-33	PBW-1206-33	
1	Rated voltage (AC, DC)	(ئ	250V				
2	Rated current (AC, DC)	C) (Note)	1A	2A	3A	6A	
3	Test voltage (terminal to case, AC 1 minute)		1500V				
4	Isolation resistance (terminal to case, 500VDC)		100MΩ min.				
5	Leakage current	125V, 60Hz	0.35mA max.				
		250V, 60Hz	0.75mA max.				
6	DC resistance		1.2Ω max.	0.4Ω max.	0.25Ω max.	0.12Ω max.	
7	Temperature rise		30°C max.				
8	Operating temperature range		−25 ~ +85°C				
9	Weight	(typ)	60g	60g	60g	60g	
	(Note) : Value at Ta ≦55°C. Refer to the derating curve shown below at Ta > 55°						

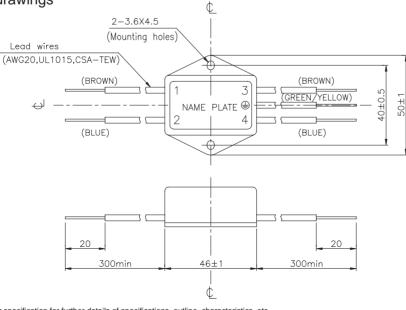
Circuit

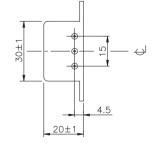


Derating



Outline drawings





Case: Plastic (PBT: UL94V-0)

(Unit: mm)

Request customer specification for further details of specifications, outline, characteristics, etc.
Read the instruction manual before usage.
Contact us about delivery before ordering.

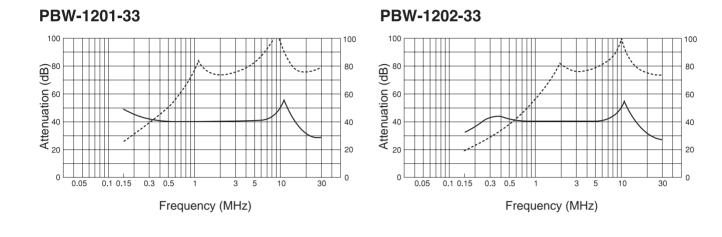
PBW-series

LAMBDA A DENSEI-LAMBDA

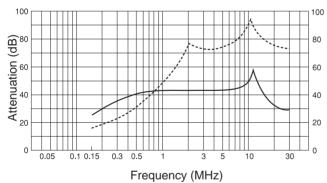
CHARACTERISTICS

Typical Insertion Loss

..... Symmetrical Asymmetrical



PBW-1203-33



PBW-1206-33

